

Selection guide

230

: (1) OUTDOOR UNITS

2 COOLING CAPACITY

OUTDOOR UNITS	• • • • • •						н	р						-	
	4	5	6	8	10	12	14	16	18	20	22	24	72	96	
Micro VRF (IVX Prime & IVX Comfort)			-	2 2 2 2 2 2 2 2 2 2 2 2 2 2 2 2 2 2 2	- - - - - - - - - - - -				2 2 2 2 2 2 2 2 2 2 2 2 2 2 2 2 2 2 2			- - - - - - - - - - - - - - - - - - -	2 4 5 6 7 7 8 8 8 8 8 8 8 8 8 8 8 8 8 8 8 8 8		
Refrigerant R32 (4-6 Hp) Refrigerant R410A (4-12 Hp)	•	•	•	•	•	•			- - - - - - - - - - - - - - - - - - -			- - - - - - - - - - - - - - - - - - -	- - - - - - - - - - - - - - - - - - -		
SET FREE Mini													•		
Refrigerant R410A	•	•	•	•	•	•						· · · · · · · · · · · · · · · · · · ·			
SET FREE Sigma Standard				•	•	•	٠	•	•	•	•	•	•	•	
Refrigerant R410A				* * * *									* * * * *		
SET FREE Sigma High-performance		•	•	•	•	•	٠	•	•	٠	•	•	•		
VRF IVX Centrifugal				- - - -									•		
Refrigerant R410A	•	•	•	•	•										
:															
Controls															
Individual control	S			Ce	entral con	trols									
	0 0 0 Martin								- m 9mm		B.				
	-ARH1E fied wired)	PC-AWR (inf	rared)		-A32MN ouch)	PSC-A64GT (touch)	Airclou		SNET Lite (web)	CSNET S	creenless eb)	CSNET Ma CSNET Ma	nager 2T10 (nager 2T15 (web and tou web and tou	ch) ch)

(4)

INDOOR UNITS

231

3 FEATURES

Technology	Supply voltage	Connection rate range	Max. number of connected indoor units	power of connected	Max. pipe length	Max. level difference between outdoor unit and indoor unit (outdoor unit above / below)	Max. level difference between indoor units	Operating ranges	
Single split or 2-pipe	400V/3/50Hz and 230V/1/50Hz (depending on the model)	depending	4	0.8 Hp (2 kW cooling)	50 to 100 m	30 m / 20 m	3 m	Heating -20° ~ 18°C WB <u>cooling</u> -5°C (-15°C: optional) ~46°C DB	1.1 to 56 kW models
heat recovery VRF	400V/3/50Hz and 230V/1/50Hz (depending on the model)	50 - 130%	39	0.4 Hp (1.1 kW cooling)	85 to 125 m	50 m / 40 m (depending on the model)		Heating -20° ~ Cooling -5° ~ 	Cassette units
2-pipe & 3-pipe heat recovery VRF	400V/3/50Hz	50 - 130%	64	0.4 Hp (1.1 kW cooling)	165 m	50 m / 40 m	30 m	Heating -20° ~ Cooling -10° ~ 48°C DB	Wall unit
2-pipe & 3-pipe heat recovery VRF	400V/3/50Hz	50 - 150%* depending on the application	64	0.4 Hp (1.1 kW cooling)	165 m	50 m / 40 m	30 m	Heating -20° ~ Cooling -10° ~ 52°C DB	Console
 Single split or 2-pipe VRF	400V/3/50Hz	75 - 120%	6	0.8 Hp (2 kW cooling)	75 to 100 m (depending on the model)	30 m / 20 m	10 m	Heating -15° ~ 15°C WB Cooling -5° ~ 46°C DB	k Hydrofree module

* Please refer to the technical documentation for more details on the combinations allowed.

Communication protocol





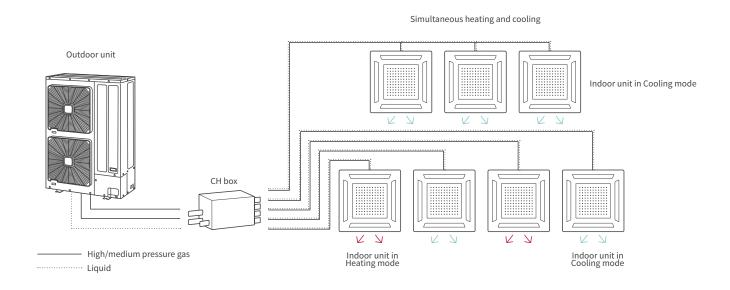


LONWORKS

Hitachi exclusive features

Set Free Mini VRF with heat recovery (8 to 12Hp)

The most compact 3-pipe VRF in the world! (EXCLUSIVE TO HITACHI



The + points of the Hitachi solution

Energy recovery box

- No addressing to do on our CH boxes.
- Low noise level: down to 31 dB(A) on multi-box and 33 dB(A) on single-box.
- The most compact on the market: Single box HxWxD: 191x301x214, multi box HxWxD: 260x303x352.
- Install in a corridor to ease distribution to indoor units.
- Positioning the CH box close to the units reduces the complexity of the pipe networks and therefore uses less refrigerant.
- Electronic expansion valves in the boxes: more gradual opening to limit noise levels.
- **Optimal operation:** the CH box provides heating and cooling air simultaneously without the need for a minimum % of units being in each mode. 1 unit can be in cooling mode while the rest are in heating mode. Traditional solutions need a cooling demand of 25% or 30% to unlock simultaneous controls.
- No condensate connection!
- Box connections provided with flare connection: ideal for sensitive areas where there is a risk of fire ... can be brazed onsite if necessary.

Set Free Mini 8 to 12Hp

- Outdoor unit with low amount of refrigerant: 8Hp (pre-charged with 4.2kg), 10 and 12Hp (pre-charged with 5.5kg).
- Meets EN 378 relating to the level of gas concentration in the premises.
- Small footprint: up to 37% less compared to top flow VRF.
- Easy to install: on a balcony, big-foot support, wall-mounted on the façade with brackets.
- Great flexibility: up to 500m length of piping.
- Low noise level.
- Reducing the cost of installation.
- Compatible with single branch boxes and Multi-branch boxes.

232

Centrifugal VRF (4 to 10Hp)



EXCLUSIVE TO HITACHI

The + points of the Hitachi solution

- No outdoor units visible on the façade of the building so ideal for listed buildings where planning permission is normally required.
- Connect up to 6 indoor units.
- Available pressure of 120Pa on the fan.
 Install in a suspended ceiling or technical
- room. - Height < 600mm.
- Individual control of indoor units.
- Ideal for city-center high street businesses as no need to obtain permits to shut the road for a crane lift.
- Compatible with all ranges of HITACHI VRF indoor unit and DX KIT.

Smart oil management

Controls compressor oil level without sensors

Oil returns by suction:

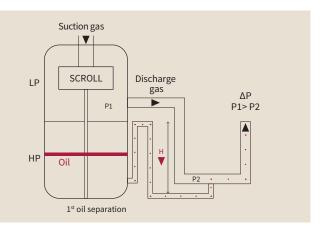
the oil flows to the bottom of the casing, then rises by a difference in pressure between the HP and LP to the bearings and rollers.



The + points of the Hitachi solution

Optimal lubrication

- Maintain the perfect oil level in the
- operating compressor, and in shutdown.
- Ensure the right oil level when restarting the compressor.
- Hitachi's high pressure scroll ensures oil naturally migrates from high pressure side to low pressure side lubricating the bearings.
- If any liquid returns to the compressor the high pressure, high temperature environment evaporates it ensuring the liquid doesn't damage the compressor.
- Reduce energy costs.
- Less wear and tear on the compressor.



233

Smooth Drive control 2.0

Inverter frequency adjusted by 0.1 Hz for accuracy.



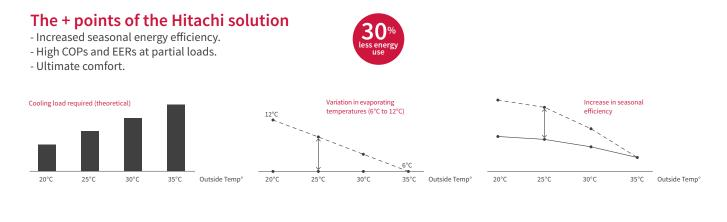
The + points of the Hitachi solution

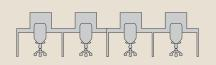
- Ambient temperature monitored in 0.1K increments compared to a 1K increment with Smooth Drive Control 1.0.

- Compressor power will ramp down to a minimum of 10% ensuring just 1 unit in a system can be operated.
- Improved partial-load performance: EER up to 6.96 (25% load).
- The setpoint temperature is quickly reached and maintained with frequent monitoring, at an accuracy of 0.1Hz.

Variable evaporating temperature

Smart Control automatically changes the evaporation temperature of the refrigerant according to the actual thermal requirements of the premises and the outside temperature.





A meeting room in mid-season

High cooling needs: variable occupancy, computers, and sun.

The evaporating temperature is decreased.

- The air off temperature = 8°C.
- Cooling capacity 100% load, with nominal energy consumption.

A separate office

Low cooling needs: stable occupancy.

- The evaporating temperature is increased.
- The air off temperature = 16°C.
- Cooling capacity = 53% load, with 30% energy savings.

Smart defrost for continuous comfort

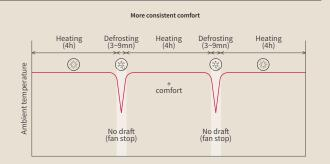
235

Smart defrost

- Continuous analysis of defrosting cycle durations and the system self-adapts to minimize them to between 3 to 9 min max.
- System optimized to detect the amount of ice on the outdoor unit's coils. (SIGMA, Set Free mini, Micro VRF and IVX Prime).

The + points of the Hitachi solution

- Runs for up to 4 hours without defrosting!
- Defrosting time limited to 3 to 9 min to maintain comfort. - Indoor unit fans stop during defrost, then start again
- when air off T°s > 30°C (user comfort maintained).
- Maintains the lower part of the external heat exchanger at temperatures between 5°C and 20°C.



Heating operating time (t)

Operation in defrost mode

If the amount of icing up is less than previous time, heating operating time is increased.

Operation in defrost mode

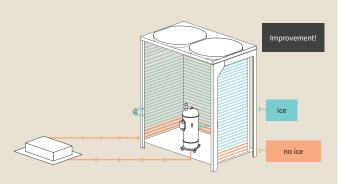
amount of icing up 🕨


Estimated

Heating operating time (t)

Defrost prevention

The system monitors the level of ice buildup in Heating mode. The refrigerant returning from the indoor unit defrosts the lower part of the outdoor unit heat exchanger. In Heating mode, the refrigerant returns to the outdoor unit at an average temperature of 5-20°C. This temperature is sufficient to carry out a preliminary defrost and by radiation it heats the upper part of the heat exchanger. Finally, the expansion valve of the outdoor unit decreases the pressure to complete the refrigeration cycle.





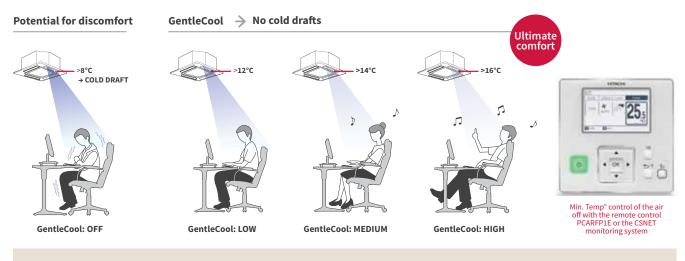
- Waterproof film layer
- Epoxy resin layer

The + points of the Hitachi solution

- Extending the life of the equipment. - Maintaining energy performance over time.
- Protecting against aggressive environments: pollution in the city center,
- industrial sites, storage warehouses, salt spray.
- Units should still be installed more than 300 m from the ocean, without specific Blygold treatment.
- Hitachi outdoor units (IVX, Set Free Mini, SIGMA) offer the best protection on the market.
- Lubricant coating (1) protects against rust and limits corrosion.
- Hydrophilic coating (2) that prevents the concentration of water droplets and allows water to flow over the surface.
- Anti-corrosion coating (3) consisting of a chromium phosphate film or an epoxy resin to protect against corrosion.

Air off temperature control Gentle Cool






Rest of the market:

- Users feel cold drafts.
- Ducted units => Problems with condensation forming (poor quality of air).
- The + points of the Hitachi solution:
- No more cold drafts
- Clean quality of air => No condensation in the ducts (ducted units), for improved quality of air inside.
- Available on all Hitachi indoor units.

FrostWash VRF SIGMA only

FrostWash's operating process is carried out in three stages: frosting, defrosting and cleaning the indoor unit's heat exchanger to remove built-up dirt and impurities. This improves air quality and maintains performance over time.



The + points of the Hitachi solution

- Maintain the efficiency of the heat exchanger.
- Improve air quality by reducing the accumulation of dust and mold by up to 87%.
- Operation (<40 mins): Manual, Auto, and programmable.
- Only available on new outdoor units with Smooth Drive Control 2.0 (SIGMA).
- New remote control compatible with FrostWash function (PC-ARFG-E).

Compatible units:

800 x 800 cassette units: RCI-FSR 600 x 600 cassette units: RCIM-FSRE 2-way cassette units: RCD-FSR Ducted units: RPI(L/H)-FSRE Under ceiling unit: RPC-FSR

The biggest range of ducted units on the market (1.1kW to 56kW)



Medium and high-pressure ducted unit

1.1 to 4kW: up to 100Pa 4 to 18 kW: up to 150Pa 11 to 18 kW: up to 200Pa



The + points of the Hitachi solution

- Extensive range of duties (1.1 to 18 kW in cooling).
- Low-height: 197 mm (RPIL-FSRE range: 100Pa).
- 30% fresh air intake.
- Refrigerant connections from the rear (RPIL model).
- "Gentle cool" regulated air off temperature setting to stop cold drafts and improve air quality.
- Easier filter removal (from below or from the side).
- Option to move the electrical box to other side of unit or to the wall (sizes 0.4 to 2Hp).
- Hitachi plenums available as an option.
- Compatible with Airzone plenums for zoning.
- Condensate pumps can be disconnected (RPIL)

High-pressure ducted unit

(220Pa) for high-power units "16 and 20Hp"



The + points of the Hitachi solution

- 30% fresh air intake.
- Highest capacity on the market at 56 kW in cooling mode.
- Highest air flow flow on the market under 220 Pa at 9,000 m3/h.
- 100% redundancy on RPI 16 and 20Hp with connection to two separate and independent units.
- Filtration as standard.
- Temperature control: average between return air sensors and remote control sensor.
- Suitable for large-scale applications: warehouses, supermarkets, etc.

SILENT ICONIC design panel for cassette units 800x800







The + points of the Hitachi solution

- Sleak design that fits into the interior of any room.
- Design of the blades and shape of the louvres improve air distribution through the Coandă effect.
- Gentle Cool air off temperature setting for more comfort and energy savings.
- Compatible with R32 and R410A ranges (VRF and Utopia Prime air/air heat pump).
- Standard cassette version (white or black).
- Iconic Design cassette version (white or black).
- Installation in premises with high ceilings.

Size 0.4 Hp (1.1kW)

Available as a ducted unit



Available as a 600x600 cassette unit



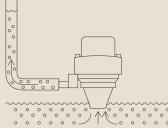
Available as a wall unit



The + points of the Hitachi solution

- A response to new building standards with better insulated buildings.
- Heating and cooling capacity adapted to the thermal needs of small premises.
- More comfort: no overheating.
- Smaller units reduce the amount of refrigerant in the system which can eliminate the need for leak detection under EN378.
- Wall units, cassette units, ducted units have 4 speed settings.
- More air flow at the same capacity as competitor products: higher circulation rate.

Self-powered condensate pump



The + points of the Hitachi solution

- If the lift pump of one indoor units is faulty, the other units keep running.
- No impact on the facility as a whole.

Cooling accessories



Hitachi sanctions the use of pipework without brazing, LOKRING or others. However, the use of such technology for piping is the responsibility of the installer alone. And Hitachi cannot be held responsible for leakage problems.

Applicable pipe connections:

- Connections and reducers.
- Flare connections.
- Large radius elbows.
- Reduced elbows.

The use of original Hitachi Multikit components are mandatory.

Hitachi Multikit pipe kits



The + points of the Hitachi solution

- The shape of the multikit pipe kits promotes the flow of fluid compared to the widely used T-joint.
- Energy performance guarantee.
- Easier to install: the main line can be laid as a straight line.
- More space between the main line and the indoor unit line; makes it easier to use a pipe cutter to cut one of the pipes.

New remote control, hard wired design PC-ARFG-E

Available from 2022

NEW



The + points of the Hitachi solution

- Elegant and modern design in a curved shape. - Screen with parameters displayed in 5
- different colours for ease of understanding.
 Functions: Cooling/heating mode, auto mode, dehumidification, fan speed, setpoint adjustment, weekly programming, show power consumption, Eco mode.
- More intuitive interface: easy access to menu functions, settings, FrostWash...
- Description of each function shown on the screen, no need to print out the manual.
- Special functions for hotel applications!
- Password-protected Service & Installation menu.

240

Solution for control and monitoring



Aircloud Pro



The + points of the Hitachi solution

- Connected central control solution via a server (Cloud) and web apps.
- Remote management functions and simple hourly programming, alarm notifications.
- Easy to maintain: alerts to show when the filter needs cleaning.
- Manage user accounts and multiple interfaces/sites for site managers.
- More functions to be added over the year: show energy consumption, compatibility with energy meter, 4G...
- IoT technology brings the power of the Cloud to your fingertips.

CSNET Manager 2 (version 2.0)



The + points of the Hitachi solution

- New features of version 2.0 of the CSNET software (managing the Yutaki, server room function, pulse meters on CSNET Lite, electricity and water metering for third-party systems...)
- Plug&Play management and monitoring solution.
- Modbus output available as standard.
- Air off temperature setting Gentle Cool.Local or remote management and
- Local or remote management al monitoring.
 Alarm notifications by email.
- Visualization of the energy consumption.
- No license required.
- Large-scale systems: web version and touch tablet (CSNET Manager 2).
- Small systems: web version (CSNET Lite).

VRF outdoor units

242

Micro VRF (IVX Prime and IVX Comfort)





- New 4 to 6Hp range with R32 and R410A
- Available from 10 to 30 kW.
- Option to control up to 4 indoor units independently.
- Compact and lightweight units.
- Perfect for small application: residential and commercial.



VRF SET FREE Mini

HITSHIER

- 2-pipe: (4 to 12Hp)
- 3-pipe: (8 to 12Hp)
- Available from 12 to 33 kW.
- Available ESP: 30 Pa.
- Exclusive: large selection of compatible indoor units from 0.4 Hp.
- Connect up to 39 indoor units.
- Perfect for small, medium, and large-scale public applications.







Sigma 2.5: available in 2022

- Available from 14 to 268 kW.
- 2-pipe / 3-pipe VRF solution available from the same universal outdoor unit.
- Standard range and high-efficiency range.
- Save space and money (single-module up to 67 kW).
- Exclusive comfort: GENTLE COOL function and smooth Drive Control.
- Available ESP: 80 Pa.
- Perfect for medium and large-scale commercial applications.

VRF IVX Centrifugal





- Available from 10 to 24 kW.
- Perfect solution for city center retail: invisible outdoor units , installed in suspended ceilings so ideal for listed buildings where permits would normally need to be obtained to shut the road for a crane lift.
- Option to individually control up to 6 indoor units.
- Perfect for small and medium projects in areas with restricted planning permission.

Benefits Micro VRF (IVX Prime and IVX Comfort)

The smallest VRF on the market, in the most extensive range of its category.



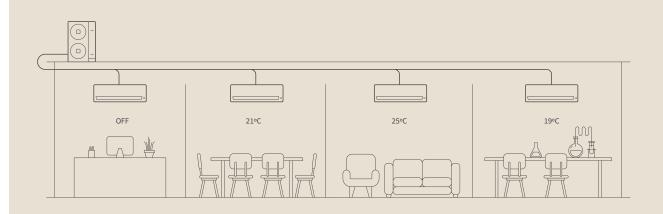
Small businesses and offices have a variety of airconditioning requirements and demand the best level of comfort. Available from 10 kW to 30 kW, the Micro VRF range meets the needs of any projects, no matter how much space is available.

Independently control indoor units IVX Prime and IVX Comfort

External static pressure available on IVX for flexible installations



The new 4 to 6 Hp single-fan range features 30Pa of static pressure. A unit of 14kW (6 Hp), with a single fan, has a footprint of just 0.35 m². No static pressure available on IVX Comfort units (8 to 12Hp).



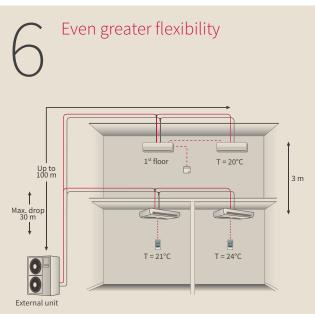
A comfortable indoor environment is achievable thanks to the ability to set different temperature set points. In many buildings, due to the orientation, the heating/cooling load may vary for each area. In such cases the option to individually set the temperature of each indoor unit is very useful. Hitachi's Micro VRF range meets the comfort needs of every area, with individual temperature control. This solution is ideal for small and medium-sized commerical premises, with a single outdoor unit providing thermal comfort in 4 different rooms.



In the same building, the requirements in terms of aesthetics, space, and temperature are different in each room. So it fits into any space, the Micro VRF range is compatible with all SYSTEM FREE indoor units: Wall, ducted, cassette, console and under ceiling units.

Less refrigerant piping, more savings

The Micro VRF range is an interesting alternative to typical multi-split installations because it is easier to install. The refrigerant piping is in a single line with the same diameter throughout the main run. Multikits then branch off to the different indoor units, each with their own pipe sizes. This reduces the amount of refrigerant piping used and saves time as well as installation costs.



The Micro VRF units have a total pipe run of up to 100 m and a 30-m level difference between the indoor unit and the outdoor unit. This makes it much easier to place the outdoor unit in a suitable location, such as on the roof of the building, without interfering with the aesthetics of the premises.

It's also possible to install indoor units on different floors connected to the same pipe run. For example, a single outdoor unit can provide air-conditioning to a 2- floor commercial space.

Micro VRF (IVX Prime & IVX Comfort)







IVX Prime (R32 or R410A)

IVX Comfort (R410A)

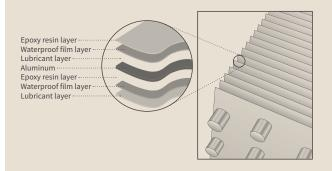
Micro VRF with R32, the green choice

The R32 refrigerant has a number of advantages over the R410A refrigerant. Although both are "fluorinated greenhouse gases covered by the Kyoto Protocol," the R32 has a lower global warming potential (GWP = 675) compared to the R410A (GWP = 2088). In addition, the use of R32 reduces the refrigerant charge by 7% to 12% compared to the equivalent installation on R410A. This reduces its environmental impact by 75% compared to R410: low GWP and less load on the system. This means it has a lower TeqCO2 equivalence, and a lower charge will still achieve better results because of its better thermodynamic characteristics. Another advantage of the R32 over the R410 is its greater ease of recovery and reuse, taking into account the fact that the installation and maintenance are very similar.

Flexible installation

The new 4 to 6Hp range with R32 and R410A has an external static pressure of 30Pa. This allows the condenser to be installed inside and ducted to outside. Connect up to 4 indoor units in the Set free range (size 0.8Hp units compatible).

Advanced anti-corrosion treatment



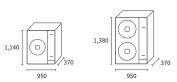
Large operating ranges

The Micro VRF will keep performing in extreme temperatures: down to -20°C in heating and -15°C to 46°C in cooling (-5°C to 46°C for 4 to 6Hp). Features that make this a product perfect for year-round comfort.

Customizable personal comfort

The air off temperature on each indoor unit can be independently set according to requirements. Customize your comfort with the GENTLE COOL setting on the latest wired remote controls. In summer, cold drafts can be avoided as you can set the air off temperature to the maximum setting.

Outdoor units





RAS-12HNC

RAS-4H(V)N/RP2E RAS-5H(V)N/RP2E RAS-6H(V)N/RP2E

RAS-8HNCE

RAS-10HNCE

Micro VRF IVX PRIME

Performance, cooling	Unit	RAS-4H(V)RP2E	Version R32 (4 ~ 6Hp) RAS-5H(V)RP2E	RAS-6H(V)RP2E	RAS-4H(V)NP2E	Version R410A (4 ~ 6Hp) RAS-5H(V)NP2E	RAS-6H(V)NP2E	
Nominal cooling capacity (min-max)	kW	10.00 (4.50 - 11.20)	12.50 (5.70 - 14.00)	14.00 (6.00 - 16.00)	10.00 (4.50 - 11.20)	12.50 (5.70 - 14.00)	14.00 (6.00 - 16.00)	
Rated power input cooling	kW	2.51	3.42	4.32	2.81	3.83	4.91	
EER	-	3.98	3.66	3.24	3.56	3.26	2.85	
SEER (average climate) ⁽²⁾	-	7.31(V) - 6.96	8.35(V) - 8.20	7.35(V) - 7.25	7.04(V) - 6.72	7.80(V) - 7.67	7.01(V) - 6.92	
Seasonal energy class (cooling)	-	A++		-	A++	-		
Norking range in Cooling (*)	-		-5°C / 46°C (DB)			-5°C / 46°C (DB)		
Performance, heating								
Nominal heating capacity (min-max)	kW	11.20 (5.00 - 14.00)	14.00 (5.00 - 18.00)	16.00 (5.00 - 20.00)	11.20 (5.00 - 14.00)	14.00 (5.00 - 18.00)	16.00 (5.00 - 20.00)	
Rated power input heating	kW	2.60	3.39	3.64	2.56	3.39	3.64	
COP	-	4.31	4.13	4.40	4.38	4.13	4.40	
SCOP (average climate) ⁽²⁾	-	4.60	4.75	4.73	4.64	4.68	4.71	
Seasonal energy class (heating)	-	A++		-	A++	-		
Norking range in heating	-		-20°C / 18°C (WB)			-20°C / 18°C (WB)		
Technical features								
Airflow (cooling)	m³/h	4800	4800	4800	4800	4800	4800	
Sound pressure in Cooling (night mode)	dB(A)	54 (51)	56 (51)	56 (51)	54 (51)	56 (51)	56 (51)	
Sound power	dB(A)	70	72	72	70	72	72	
Net weight	kg		86 (84)			86 (84)		
Dimensions (H x L x D)	mm		1140 x 950 x 370			1140 x 950 x 370		
Min. power of indoor unit	Нр		0.8			0.8		
Number of units that can be connected min - max)	-		1 - 4 ^(V*)			1 - 4 (**)		
Available static pressure	Ра		30		30			
Connectable index (minmax.)	%		90% - 115%		90% - 115%			
Compressor	-		Inverter DC rotary unit		Inverter DC rotary unit			
Refrigeration characteristics								
Max. length / additional charge	m/g/m		75 / 45			75 / 60		
nitial refrigerant charge	kg		3.0			3.2		
Pre-charged for	m		30			30		
Min. length	m		5			5		
Max. level difference outdoor unit above / below)	m		30 / 20			30 / 20		
Diameter of pipes (Liq / Gas)	inches		3/8 - 5/8			3/8 - 5/8		
Refrigerant	-		R32			R410A		
Electrical features, outdoor unit								
Power supply	-	31	I~ 400V 50Hz (1~ 230V 50ŀ	Hz)	31	√~ 400V 50Hz (1~ 230V 50H	z)	
	- A	31	I~ 400V 50Hz (1~ 230V 50H	Hz)	31	N∼ 400V 50Hz (1∼ 230V 50H 15.0 (22.5)	z)	
Power supply		JN 		Hz)	18		z)	
Power supply Max. current	A	31	15.0 (22.5)	Hz)	46	15.0 (22.5)	z)	

⁽ⁱ⁾ It is the installer's responsibility to ensure that these cable widths meet the needs of the facility and applicable standards.
 ⁽ⁱ⁾ Performance values are stated for RCI-FSR cassette units in accordance with Eurovent benchmarks.
 ⁽ⁱ⁾ Single-phase version

controls and compatible accessories (see the tab VRF TWIN controls)

Condensation drainage kit

DDB-26 (models IVX Prime and IVX Comfort 4 / 5 / 6 / 8 / 10 / 12 Hp) DDB-12L (Comfort models 2 / 2.5 / 3 Hp)

Multi kit

Micro VRF IVX Comfort

248

Performance, cooling	Unit	RAS-8HNCE	RAS-10HNCE	RAS-12HNC		
Nominal Cooling capacity (min-max)	kW	20.00 (8.00 - 22.40)	25.00 (10.00 - 28.00)	30.00 (11.20 - 33.50)		
Rated power input in Cooling mode $^{\scriptscriptstyle (5^{\ast})}$	kW	5.95	8.28	11.67		
EER	-	3.36	3.02	2.57		
SEER (average climate) (3)	-	6.79	6.61	5.30		
Seasonal energy class	-		-			
Working range in cooling	-		(OPT -15°C)* -5°C / 46°C (DB)			
Performance, heating						
Nominal Heating capacity (min-max)	kW	22.40 (6.30 - 28.00)	28.00 (8.00 - 35.00)	33.50 (9.00 - 37.50)		
Rated power input heating	kW	5.88 7.71		9.46		
COP	-	3.81	3.63	3.54		
SCOP (average climate) (3)	-	4.19	3.79	3.66		
Seasonal energy class	-		-			
Working range in heating	-	-20°C / 15°C (WB)				
Technical features						
Airflow (cooling)	m³/h	7620	8040	9780		
Sound pressure in Cooling (night mode)	dB(A)	57 (55)	58 (56)	59 (56)		
Sound power	dB(A)	7	76	77		
Net weight	kg	136	138	168		
Dimensions (H x L x D)	mm	1380 × 9	950 x 370	1650 x 1100 x 390		
Min. power of indoor unit	Нр		1.8			
Number of units that can be connected (min - max)	-		1 - 4			
Connectable index (minmax.)	-		See following page			
Compressor	-		SCROLL Inverter			
Refrigeration characteristics						
Max. length / additional charge	m/g/m	100 /	to be calculated according to technical documer	itation		
Initial refrigerant charge	kg	5.7	6.2	6.7		
Pre-charged for	m		30			
Max. level difference (outdoor unit above / below)	m		30 / 20			
Diameter of pipes (Liq / Gas)	inches	3/8 - 1 1/8 (1)	1/2 -	1 1/8		
Refrigerant	-		R410A			
Electrical features, outdoor unit						
Power supply	-		3N ~ 400V 50Hz			
Max. current	А		24			
Recommended fuse size	А		32			

Indoor/outdoor connection (shielded)) $^{\scriptscriptstyle (2^*)}$

Cable width (EN 60 335-1) (4*)

* To ensure cooling mode at -15°C, use the "cooling only" and "master/slave" switch settings.
 ⁽¹⁾ If longer than 70 m, halve the diameter of the liquid pipe.
 ⁽²⁾ Shielding must be renewed every 300 m.
 ^(a) Performance values are stated for RCI-FSM4 cassette units in accordance with Eurovent benchmarks.
 ⁽⁴⁾ Data shown is for indication purposes only. It is the installer's responsibility to ensure that these cable widths meet the needs of the facility and current standards.
 ⁽⁴⁾ Single-phase version.

mm² mm²

controls and compatible accessories (see the tab VRF TWIN controls)

DDB-26 (IVX Comfort models 4 / 5 / 6 / 8 / 10 / 12 Hp) DDB-12L (Comfort models 2 / 2.5 / 3 Hp)

Multi kit

5 x 6.00

2 x 0.75

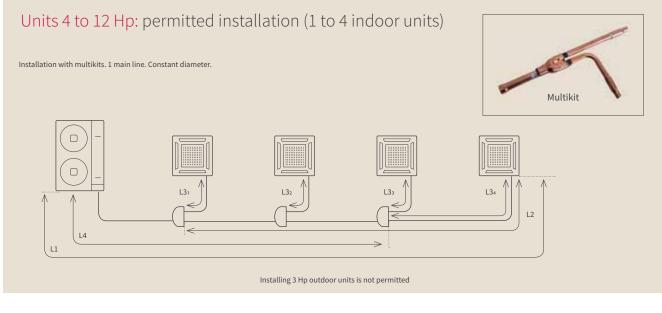
Installation rules Micro VRF (IVX Prime and IVX Comfort)

Quantity of indoor units

Outdoor unit (Hp)	4	5	6	8	10	12
Max. number of indoor units		4*			4	
Min. power of indoor unit		0.8			1.8	

Permitted connection rate

External unit	Нр	4	5	6	8	10	12
	1		90~115%			90~115%	
	T	3.6 to 4.6 Hp	4.5 to 5.75 Hp	5.4 to 6.9 Hp			
Max. number of indoor units	2	3.6 to 4.6 np	4.5 to 5.75 np	5.4 to 6.9 np	7.2 += 0.2 =	0.4-11.5.11-	10.04-12.011-
	2 4		90~100%		7.2 to 9.2 Hp	9 to 11.5 Hp	10.8 to 13.8 Hp
	3 or 4	3.6 to 4 Hp	4.5 to 5 Hp	5.4 to 6 Hp			

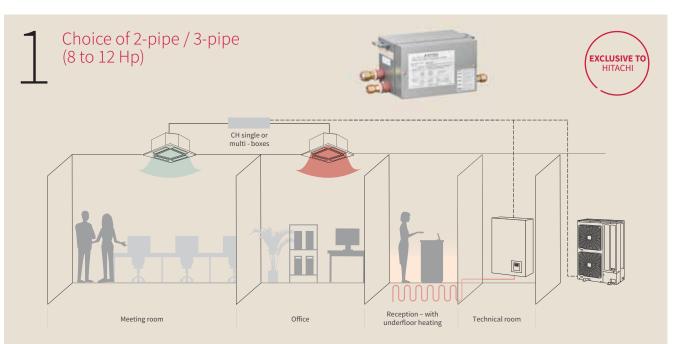


External unit		Нр	4	5 6	8	10	12		
Max. length between outdoor unit and the furthest indoor unit	Actual length	m	75	75		100			
max. tength between outdoor unit and the furthest motor unit	Equivalent length	m	95	95		125			
Max. level difference outdoor unit to indoor unit (H) (outdoor	unit above/below)	m			30/20				
Max. level difference from indoor unit to indoor unit		m			3				
Max. level difference from Multikit to indoor unit / Multikit to	Multikit	m			3				
Total length of the pipe			85 (with 2, 3, or 4 indoor units)	85 (with 2, 3, or 4 indoor ur	iits) 100	:	.45		
Max. length of indoor unit to Multikit				10		15			
Max. length of first Multikit to indoor unit				15		25			
Length of main branch A		m		A > B, C, D, E, F, G					
Max. imbalance between branches	B-C	m		<10m					
Multikit part numbers		Нр		E-102SN4		E-162SN4			
Diameter of the main line				Constant diameter					
Diameter of outdoor unit - first multikit Liq/Gas		-		3/8 - 5/8	3/8** - 1 1/8	1/2	- 1 1/8		
Power of indoor unit		Нр	< 1.5	1.8 to 2		2.3 to 6			
Diameter of the indoor unit multikit		-	1/4 - 1/2	1/4 - 5/8		3/8 - 5/8			

Note: It is not possible to connect 8 Hp or 10 Hp indoor units. * Caution: When connecting RCI cassette units, the max. number is limited to two on 6 Hp model. **If the pipe is longer than 70m, use a 1/2" liquid line instead of 3/8".

Benefits VRF SET FREE Mini

250



Hitachi has redefined mini VRF with its sideflow heat recovery system offering unparalleled comfort and flexibility. The new SET FREE Mini range from 8 to 12 Hp is exclusively compatible with a 2-pipe or 3-pipe installation and both from the same universal outdoor.

The SET FREE Mini is perfect when the outdoor space is limited but simultaneous heating and cooling is still required.



With its greatly reduced footprint, the SET FREE Mini can be installed discreetly for maximum discretion.

)	High number of indoor units that
	can be connected
)	

Outdoor unit (Hp)	Number of indoor units that can be connected
4	13
5	16
	18
8	26
10	32
12	39

The new SET FREE Mini can connect up to 39 indoor units! **Exclusive:** even more flexibility with a wide choice of units from 0.4Hp.



static pressure now available, our SET FREE Mini units can room while preserving the aesthetics of your buildings.

Compatible with all Set free indoor units with the Gentle Cool air off setting for more comfort



The GENTLE COOL air off temperature setting, accessible on the wired remote control PC-ARFP1E, adjusts the minimum blown air off temperature for your comfort. In summer, cold drafts are avoided as you can set the air off temperature to the maximum setting.



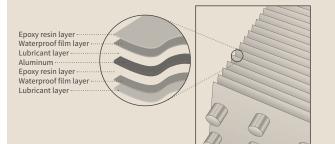
VRF SET FREE Mini





Advanced anti-corrosion treatment

With its triple coating, the SET FREE MINI offers the best protection on the market for use in tough environments.



Precise temperature control is maintained with Smooth Drive Control

Ultra-precise compressor frequency control (0.1Hz) ensures optimum outdoor unit performance under partial loads and a consistent indoor temperature. This new feature allows a single 1.1kW (0.4Hp) unit to operate on its own if required.

Smart Defrost

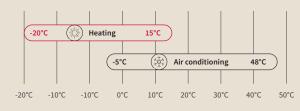
The smart defrost feature ensures a longer heating period without defrosting. This period automatically adjusts to the defrosting time of previous cycles and can extend up to 240 minutes, improving the comfort level as well as the heating capacity.

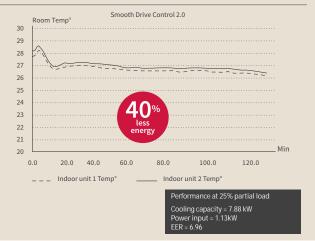
Easier maintenance

Direct access to the 7-segment display to perform tests and diagnostics. Real-time operating conditions and installation error codes are displayed for ease of servicing.

Large operating range

Outside temperature operating range



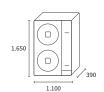


Outdoor units

1,380

SET FREE Mini S RAS-4FS(V)NME RAS-5FS(V)NME

RAS-6FS(V)NME



SET FREE Mini L RAS-8FSXNME RAS-10FSXNME RAS-12FSXNME

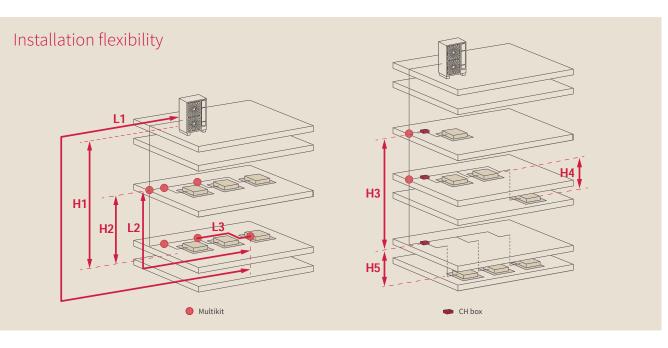
VRF SET FREE Mini S and L

Performance, cooling		Unit	S RAS-4FS(V)NME	S RAS-5FS(V)NME	S RAS-6FS(V)NME	L RAS-8FSXNME	L RAS-10FSXNME	L RAS-12FSXNME
Nominal Cooling capacit	у	kW	12.10	14.00	16.00	22.40	28.00	33.50
Rated power input cooli	ng	kW	2.97	3.26	4.35	6.25	7.27	9.36
EER			4.07	4.29	3.68	3.60	3.85	3.58
SEER Three-phase / Sing	le-phase		6.61 / 6.67	6.61 / 6.64	6.37 / 6.40	7.59	8.31	8.26
Working range in Cooling	5				-5°C / 4	в°С (DB)		
Performance, heating								
Nominal Heating capacit	inal Heating capacity kW		12.50	16.00	18.00	25.00	31.50	37.50
Rated power input heati	ng	kW	2.89	3.57	4.30	5.32	6.89	9.15
Heating capacity at -7°C		kW	8.6	10.8	12.0	18.6	21.5	25.5
Heating capacity at -15°0	2	kW	7.3	8.7	10.0	16.2	17.7	21.1
COP		-	4.33	4.48	4.19	4.70	4.57	4.10
SCOP		-	4.15	4.40	4.25	5.62	4.72	4.66
Working range in heating	7	-			-20°C / 1	5°C (WB)		
Technical features								
Airflow		m³/h		8,700		9,900	11,	100
Available static pressure		Ра			3	0		
Number of fans		-			:	2		
Sound power in Cooling	dB(A)	69	72	74	76	7	7	
Sound pressure in Coolir	ng mode	dB(A)	5	2	53	55	59	60
Dimensions (H x L x D)		mm	1380 x 950 x 370				1650 x 1100 x 390	
Net weight of single-pha	se / three-phase	kg	114 / 115	118	118/119		- / 194	-/196
Type of compressor		-	Scroll Inverter					
Compressor number		-				1		
Max. number of connect	ible units	-	13	16	18	26	32	39
Connection ratio (min - r	nax)	%			50-	130		
Refrigeration characteri	stics							
Refrigerant		-			R4	10A		
Refrigerant charge		kg	3.7	4.1	4.1	4.2	5	.5
	Liquid	inches			3/8			1/2
Diameter of pipes	Low pressure gas	inches		-		3/4	7/8	1 1/8
	High pressure gas	inches		5/8		5/8	3/4	7/8
Electrical features								
Power supply	Three-phase (Single-phase)	-		3N ~400V 50 Hz (1 ~230V 50 Hz)			3N ~400V 50 Hz	
Max. current	Three-phase (Single-phase)	А		16 (23.5)		18	19	23
Recommended fuse size		А		20 (25)		2	0	25
Indoor/outdoor connect	ion (shielded)	mm			2 x	0.75		

controls and compatible accessories (see the tab VRF TWIN controls)


Piping rules VRF SET FREE Mini

254



				4 to 6 Hp	8 to 12 Hp	8 to 12 Hp (heat recovery)
	Total		-	180	500	500
	Between outdoor unit and the furthe	est indoor unit	L1	85	125	125
Max. length of piping	Between the first multikit branch an	d the furthest indoor unit	L2	40	90*	90*
Between the multikit and the indoor	unit	L3	15	40	40	
	Between the CH box and the indoor	Between the CH box and the indoor unit		-	-	40
	Between the outdoor unit and the	Outdoor unit above the indoor unit	H1	30	50	50
	indoor unit	Indoor unit above the outdoor unit	-	30	40	40
Max. level difference	Between indoor units		H2	15	15	15
	Between CH boxes		H3	-	-	15
Between indoor units connected to a	a CH box (same branch)	H4	-	-	4	
	Between the CH box and the indoor	unit	H5	-	-	15

(*) 40 m over the recommended number of indoor units.





VRF IVX Centrifugal



274



Ideal solution for city centers

Installed in suspended ceilings, units are invisible from the outside. Perfect for retail units and buildings in areas with restrictive local planning regulations such as listed buildings.

Easy to position

Suspended single-block system: less footprint. Air intake and air outlet can be adjusted to suit the site's needs (same side or at right angle). Available static pressure up to 120 Pa. The air intake and outlet grilles are also interchangeable, increasing your installation options in any part of the building. No need to obtain permits to shut the road for a crane lift.

More comfort

The IVX Centrifugal VRF can provide airconditioning for up to 6 different zones, all of which can be individually controlled depending on the needs of the occupants.The premium compressor installed on these units provides smart defrosting. This lengthens the heating period and ensures a more comfortable environment.

Silent

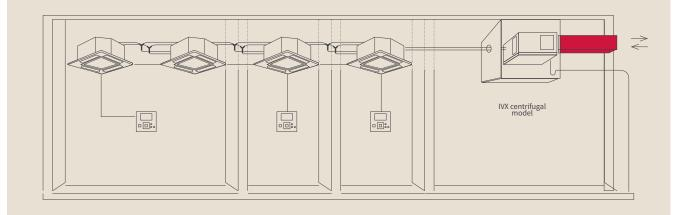
Fans are equipped with a variable frequency driver, which achieves sound levels unmatched on the market.

Compatible with all SYSTEM FREE indoors and controls:

From individual hard wired controls to central controls and communication interfaces for direct integration into a BMS.

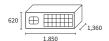
Installation

You can opt for 2 branches with up to 4 indoor units or up to 6 indoor units on one single line. Connect up to a maximum of 5 different indoor units for RASC-(4-6)HNPE or 6 indoor units for RASC-(8/10) HNPE. Also compatible with DX KIT.



Outdoor units

555



RASC-4HNPE RASC-5HNPE RASC-6HNPE



VRF IVX Centrifugal

Performance, cooling	Unit	RASC-4HNPE	RASC-5HNPE	RASC-6HNPE	RASC-8HNPE	RASC-10HNPE
Nominal Cooling capacity	kW	10.00	12.50	14.00	20.00	24.00
Rated power input cooling	kW	2.99	3.98	5.09	7.41	9.02
EER	-	3.35	3.14	2.75	2.7	2.66
SEER (average climate) *	-	5.6	5.43	5.22	5.39	5.48
Seasonal energy class	-	А			-	
Working range in Cooling mode	°C			-5°C/+46°C (DB)		
Performance, heating						
Nominal Heating capacity	kW	11.20	14.00	15.50	22.40	26.00
Rated power input heating	kW	2.95	2.95 4.12 5.74		7.00	8.52
COP	-	3.8	3.4	2.7	3.2	3.05
SCOP (average climate) *	-	3.98	3.74	3.66	3.51	3.71
Seasonal energy class	-	А			_	
Working range in Heating mode	°C			-15°C / +15.5°C (WB)		
Technical features						
Airflow (cooling)	m³/h	3300	36	00	69	000
Available static pressure (rated / max.)	Ра	56 / 90	72 / 100	100 / 100	84 / 120	102/120
Sound power	dB(A)	70	71	72	74	75
Sound pressure in Cooling mode night mode)	dB(A)	52	(48)	53 (49)	55 (51)	56 (52)
Vet weight	kg		192		300	303
Dimensions (H x L x D)	mm		555 x 1415 x 1015		620 x 18	50 x 1360
Diameter of pipes (Liq / Gas)	inches		3/8 - 5/8		3/8 - 1 1/8	1/2 - 1 1/8
Compressor				SCROLL		
Grille dimension (air intake)			444 x 642		509 :	x 925
Grille dimension (air outlet)			288 x 334		337	x 398
Ain. power of indoor unit	Нр			0.8		
Number of connectible units (min max)			1 - 5		1	- 6
Refrigeration characteristics						
Refrigerant	-			R410A		
nitial refrigerant charge	kg	4.1	4	.2	5.7	6.2
Max. length / Additional charge	m/g/m	7	5 / see technical documentatio	'n	100 / see technica	al documentation
Pre-charged for	m			30		
Max. level difference (outdoor unit above)	m			30 / 20		
Electrical features						
Power supply	-			400V / 3 Ph + N / 50Hz		
Max. current	A	14	4.1	16.0	24	4.7
Recommended fuse size	А		20		3	32
Cable width (EN 60 335-1) (1)	mm²		5 x 4.00		5 x	6.00
Indoor/outdoor connection (shielded)	mm²			2 x 0.75		

^{III} Data shown is for indication purposes only. It is the installer's responsibility to ensure that these cable widths meet the needs of the facility and current standards. * The RASC-4HNPE, follows EcoDesign ErP Lot10. Its seasonal performance follows standard EN14825 (2013). HITACHI Centrifugal units are VRF-certified, so the specified performance applies for units only.

Controls and compatible accessories (see the tab VRF TWIN controls)

đ.	•
(h)	- íð
711	- 11 5
511	ť
ų	
6.	

Fan duct accessory for optional air outlet position FD-RASC46 FD-RASC810 Multi kit

Π

See next page

Installation rules VRF IVX Centrifugal

Quantity of indoor units

External unit	Нр	4	5	6	8	10
Max. number of indoor units			5			6
Min. power of indoor unit				0.8		

Permitted connection ratio

External unit	Нр	4	5	6	8	10		
Max. number of indoor units	1 to 4	75~120%						
		3 to 4.8 Hp	3.8 to 6 Hp	4.5 to 7.2	6 to 9.6 Hp	7.5 to 12 Hp		
	5	75~100%						
	5	3 to 4 Hp	3.8 to 5 Hp	4.5 to 6 Hp	6 to 8 Hp	7.5 to 10 Hp		
	c.		-		75~1	00%		
	6		-		6 to 8 Hp	7.5 to 10 Hp		

* If more than 4 indoor units are connected, the power of the indoor units must be balanced out according to the table below.

Authorized combinations of indoor units for all outdoor units

The most powerful unit in the combination	0.80	1.00	1.30	1.50	1.80	2.00	2.30	2.50	3.00	4.00	5.00	6.00
The least powerful unit in the combination	0.80					1.00		1.	30	1.50	1.80	2.00

RASC-10HNPE: Special combinations allowed for the outdoor unit

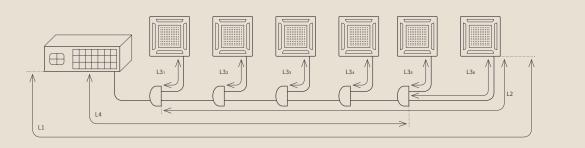
	Power combinations of authorized indoor units (Hp)							
Max. number of indoor units	2	8 + 3	8+2	10 + 3	10 + 2	-		
	3	8+2+2	8+1.5+1.5	8+1+1	10 + 1.5 + 1.5	10+1+1		

4 to 10 Hp units: Permitted installation (1 to 6 indoor units)

- Line branch installation.

- 1 or 2 lines with a constant diameter.

- Installation with more than 4 indoor units: branch connections off one main permitted line (2 branches not allowed).



Multikit

Design rules for refrigeration piping

External unit			4	5	6	8	10
Max. length between outdoor unit and the furthest indoor unit	Actual length	m		75		10	00
	Equivalent length	m		95		12	15
Max. level difference from outdoor unit to indoor unit (H) (outdoor unit above/ below)		m			30/20		
Max. level difference from indoor unit to indoor unit		m			10		
Max. level difference from Multikit to indoor unit / Multikit to Multikit		m			3		
Total length of the pipe		m		95		100	145
Max. length of indoor unit to Multikit		m		10		1	5
Max. length of first Multikit to furthest indoor unit		m		30		4	0

Multikit part numbers	kit part numbers Hp E-102SN4				E-162SN4		
Diameter of the main line			-	Constant	ant diameter		
Diameter of outdoor unit - first multikit	Liq/Gas	inches	3/8 - 5/8	3/8* - 1 1/8	1/2 - 1 1/8		

**If the pipe is longer than 70m, use a 1/2" liquid line instead of 3/8".

Power of indoor unit		Нр	< 1.5	1.8 to 2	2.3 to 6	8	10
Diameter of multikit - indoor unit	Liq/Gas	inches	1/4 - 1/2	1/4 - 5/8	3/8 - 5/8	3/8 - 3/4	3/8 - 7/8

